

# **Series SEV412**

2" Spherical Solids Handling Manual & Automatic

## Submersible Non-Clog Pumps

**DISCHARGE** ......2" NPT, Female, Vertical **LIQUID TEMPERATURE** ......77°F (25°C) Continuous

MOTOR HOUSING .....Cast Iron
PUMP BODY .....Cast Iron

IMPELLER: Design ......Multi-Vane, Vortex

Material ......Cast Iron

SHAFT ......416 Stainless Steel

O-RINGS ......Buna-N

HARDWARE ......300 Series Stainless Steel

PAINT ..... Air Dry Enamel

CORD ENTRY.....20 ft. (6m) Quick Disconnect Cord with

plug on 115 Volt, Pressure Gromment for

sealing and strain relief

SEAL: Design ......Single Mechanical, Oil Filled Reservoir

Material ......Carbon/Ceramic/Buna-N

Hardware - 300 Series Stainless

UPPER BEARING......Single Row, Ball, Oil Lubricated LOWER BEARING.....Single Row, Ball, Oil Lubricated

MOTOR: Design ......Oil Filled Insulation .....Class B

SINGLE PHASE......Permanent Split Capacitor (PSC)

Includes Overload Protection in Motor

LEVEL CONTROL:

SEV412.....None

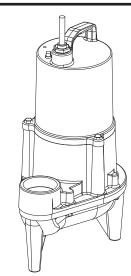
SEV412A.....Wide Angle, Mechanical, 20 ft (6m) cord

Pipe Mounted

SEV412VF .....Vertical Float, PVC, Snap Action

SEV412VFT ......Attached Vertical Float, PVC, Snap Action SEV412AT ......Wide Angle, Mechanical, 20 ft (6m) cord

Pump Mounted



Series: SEV 0.5 HP, 3450RPM, 60Hz

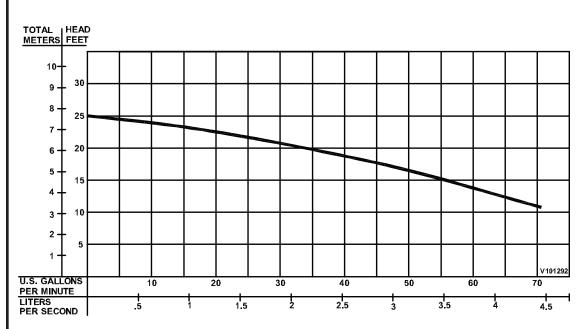


R CSA 108 - File No. LR16567

NRTL\C

#### DESCRIPTION:

SUBMERSIBLE NON-CLOG SEWAGE PUMP DESIGNED FOR TYPICAL RAW SEWAGE APPLICATIONS



Testing is performed with water specific gravity of 1.0 @ 68°F (20°C), other fluids may vary performance

CRANE

A Crane Co. Company

**PUMPS & SYSTEMS** 

SECTION D PAGE 1 DATE 2/15

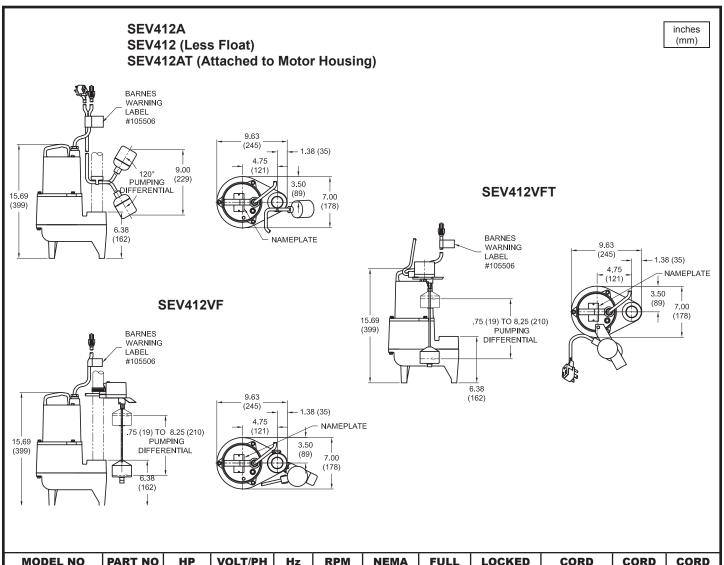
USA: (937) 778-8947 • Canada: (905) 457-6223 • International: (937) 615-3598

# **Series SEV412**

2" Spherical Solids Handling Manual & Automatic



## Submersible Non-Clog Pumps



MODEL NO	PART NO	HP	VOLT/PH	Hz	RPM (Nom)	NEMA START CODE	FULL LOAD AMPS	LOCKED ROTOR AMPS	CORD LENGTH	CORD SIZE	CORD TYPE
SEV412	101292	0.5	115/1	60	3450	Н	10.50	18.6	20 ft. (6m)	14/3	SJTOW
SEV412A	101293	0.5	115/1	60	3450	Н	10.50	18.6	20 ft. (6m)	14/3	SJTOW
SEV412VF	101294	0.5	115/1	60	3450	Н	10.50	18.6	20 ft. (6m)	14/3	SJTOW
SEV412AT	103544	0.5	115/1	60	3450	Н	10.50	18.6	20 ft. (6m)	14/3	SJTOW
SEV412VFT	110404	0.5	115/1	60	3450	Н	10.50	18.6	20 ft. (6m)	14/3	SJTOW

#### **IMPORTANT!**

- 1.) PUMP MAY BE OPERATED "DRY" FOR EXTENDED PERIODS WITHOUT DAMAGE TO MOTOR AND/OR SEALS.
- 2.) INSTALLATIONS SUCH AS DECORATIVE FOUNTAINS OR WATER FEATURES PROVIDED FOR VISUAL ENJOYMENT MUST BE INSTALLED IN ACCORDANCE WITH THE NATIONAL ELECTRIC CODE ANSI/NFPA 70 AND/OR THE AUTHORITY HAVING JURISDICTION. THIS PUMP IS NOT INTENDED FOR USE IN SWIMMING POOLS, RECREATIONAL WATER PARKS, OR INSTALLATIONS IN WHICH HUMAN CONTACT WITH PUMPED MEDIA IS A COMMON OCCURRENCE.

SECTION D PAGE 2 DATE 2/15

