







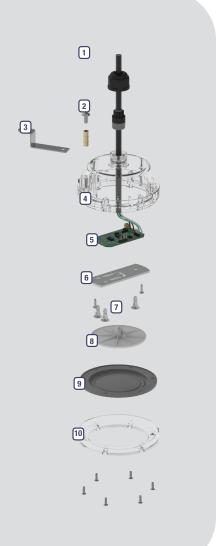
# Digital Level Control Switch

- Rated for use in both sump and sewage pump applications
- Solid state sensing technology with no moving parts to wear or fail
- Will work with any 115 volt pump up to 15 amps
- Longer pumping differential means it will pump more water less frequently
- 10 and 20 foot cord options are available

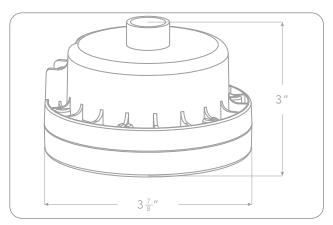


# Assembly View

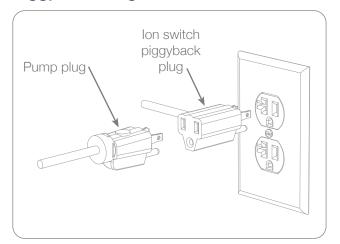
- Cord strain relief follower
- 2. Mounting arm screw
- 3. Switch mounting arm
- 4. Top housing
- 5. Control and logic boards
- 6. Strain gauge
- 7. Switch bracket
- 8. Pressure plate
- 9. Diaphragm with integrated o-ring gasket
- 10. Bottom Housing



### **Switch Dimensions**



# Piggyback Plug Illustration



# System Specifications

• Type of Application: Sump and sewage

• Voltage: 115 volt

• Amp Rating: 13 FLA, 15 amp max

• Power Cord: 10' or 20'

• Pump Range: 6" or 8.5"

• 3 year warranty

• Part Number (Sump): iN-006-010-10PA-B

• Part Number (Sewage): iN-085-010-10PA-B