



SPBS-10HF-6 AND SPBS-12HF-10 SERIES

BATTERY BACKUP FEATURES

- 12 VDC backup pump
 - Durable non-corrosive pump housing with stainless steel fasteners
 - Easily removed bottom suction screen for serviceability and maintenance
- 115 VAC primary pump
 - Heavy-duty cast iron construction
 - Energy-efficient permanent split capacitor (PSC) motor with automatic reset thermal overload protection
 - 1-1/2" FNPT discharge piping size
 - Lift ring for easy and guick installation
- Diaphragm switch
- Check valve, elbow connector, and pump coupling
- Battery box holds size 27, 12 V deep cycle battery (battery not included)
 *Recommended 12 VDC deep cycle battery, lead acid or AGM



- Model 506411
- 12 VDC backup pump
 - 42 gpm (159 lpm) at 0' (0 m) and 20' (6.1 m) shut-off
- 10 amp controller/charger/alarm unit
- 1/3 hp, 115 VAC primary pump
- 53 gpm (201 lpm) at 5' (1.5 m) of lift and 28' (8.5 m) shut-off
- Model 506410
 - 12 VDC backup pump
 - 53 gpm (201 lpm) at 0' (0 m) and 23' (7 m) shut-off
 - 12 amp controller/charger/alarm unit
 - 1/2 hp, 115 VAC primary pump
 - 67 gpm (254 lpm) at 5' (1.5 m) of lift and 36' (11 m) shut-off

SPECIFICATIONS

ITEM NO. 506411 - MODEL NO. SPBS-10HF-6

11511110			FF HA	JI DJ	10111 1	•											
Charging Unit Backup Pump Switch Backup Pump Primary Pump	Item No.	Model No.	Volts	Hz	Max Inpu at 115		Max Output Amps at 115 VAC		/atts	Cord (ft)	Wei	ght (lbs)	bs) Battery Leads (ft)				
	106469	1210HF	115 VAC	60	3		10		345	6'		5	6'				
Backup Pump	Item No.	Model No.	Volts	Hz	Switch O	n Level	Switch Off Le	evel W	/atts	Cord (ft)	Wei	ght (lbs)	Batter	y Leads (ft)			
Switch	105601	RS-12	12 VDC	-	13.5	j"	9"		-	7'		0.5		-			
_	Item No.	Model No.	Volts	Hz	Amps FLA Start		Watts	GPN O'	GPM @ Heig		t 10' Shutt-		ff (ft) PSI		Cord (ft)	Weight (II	os)
Charging Unit Backup Pump Switch Backup Pump Primary	106963	2500	12 VDC	-	14	32	168	42	2	9	20	20	'	8.7	6'	6	
D.:	Item No.	Model No.	Volts	Hz	Нр	Amps	. Watts -		GPM	@ Height	in Feet		Shu	tt-Off (ft)	PSI	Cord (ft)	Weight (lbs)
	item no.	Model No.	VOILS	П	пр	FLA	Walls	5'	1	0'	15'	20'	3110	ננ-טוו (ונ)	P31	Colu (IL)	weight (lbs)
Tullip	506807	6EC-CIA-SFS	115 VAC	60	1/3	5	600	53	5	0	42	34		28'	11.7	10'	30

ITEM NO. 506410 - MODEL NO. SPBS-12HF-10

Charging Unit	Item No.	Model No.	Volts	Hz		Max Input Amps Max at 115 VDC		Max Output Amps Wa		Cord	(ft) W	eight (lbs)	Battery Leads (ft)			
UIIIL	106486	1212HF	115 VAC	60	3		12		345	6'		5	6'			
Backup	Item No.	Model No.	Volts	Hz	Switch O	n Level	Switch Off Level		Watts	Cord	(ft) W	eight (lbs)	Battery Leads (ft)			
Pump Switch	105601	RS-12	12 VDC	-	13.5	"	9"		-	9'		0.5	-			
	Item No.	. Model No.	Volts	Hz	An	nps	Watts		GPM	l @ Heig	ght in Fee	et	Shutt-Off (ft)	PSI	Cord (ft)	Weight (lbs)
Backup Pump			VUILS	IIZ	FLA	Start	Walls	0'		5'	10'	15'	Silutt-oil (it)	P31	Colu (IL)	weight (ibs)
i unip	106961	3360	12 VDC	-	15	32	180	53		39	24	13	23'	10	6'	6
	Item No.	Model No	Valla	II-	He	Amps	Watte		GPM	l @ Heig	ght in Fee	et	Chutt Off (ft)	PSI	Cord (ft)	Weight (lbc)
Primary Pump		Model No.	Volts	Hz	Hp '	FLA	Watts	5'		10'	20'	30'	Shutt-Off (ft)	P 31		Weight (lbs)
rullip	510803	10EC-CIA-SFS	115 VAC	60	1/2	6.5	750	67		57	47	28	36'	15.6	10'	26

Little GIANT.

SPBS-10HF AND SPBS-12HF SERIES

BATTERY BACKUP FEATURES

- 12 VDC backup pump
 - Durable non-corrosive pump housing with stainless steel fasteners
 - Easily removed bottom suction screen for serviceability and maintenance
- Diaphragm switch
- Check valve, elbow connector, and pump coupling
- Battery box holds size 27, 12 V deep cycle battery (battery not included)
 - * Recommended 12 VDC deep cycle battery, lead acid or AGM



Weight (lbs)

- Model 506406
 - 12 VDC backup pump
 - 42 gpm (159 lpm) at 0' (0 m) and 20' (6.1 m) shut-off
 - 10 amp controller/charger/alarm unit

- Model 506407
 - 12 VDC backup pump
 - 53 gpm (201 lpm) at 0' (0 m) of lift and 23' (7 m) shut-off
 - 12 amp controller/charger/alarm unit

SPECIFICATIONS

ITEM NO. 506406 - MODEL NO. SPBS-10HF

Charging Unit	Item No.	Model No.	Volts	Hz	Max Input Amps at 115 VAC		Max Output Amps at 115 VAC		Watts	Cord	(ft) We	eight (lbs)	Battery Leads (ft)			
UIIIL	106469	1210HF	115 VAC	60	3		10		345	6'		5		6'		
Backup	Item No.	Model No.	Volts	Hz	Switch On Level		Switch Off Level		Watts	Cord	(ft) We	eight (lbs)	Battery Leads (ft)			
Pump Switch	105601	RS-12	12 VDC	-	13.5	5"	9"		-	9'		0.5		-		
Dealass	Item No.	Model No.	Volts	Hz	Ar	nps	Watts		GPM@H	leight in	Feet	Shutt-0	Off (ft)	PSI	Cord (ft)	Weight (lbs
Backup Pump	item no.	riouei no.	VOILS	П	FLA	Start	Walls	0'		5'	10′	3Hutt-t)II (IL)	P3I	Coru (II)	weight (ibs
i unip	106963	2500	12 VDC	-	14	32	168	42	2	29	20	20)'	8.7	6'	6

ITEM NO. 506407 - MODEL NO. SPBS-12HF

Charging Unit	Item No.	Item No. Model No.		Hz	Max Input Amps at 115 VDC		Max Output Amps at 12 VDC		Vatts	Cord (ft)	Weight (lbs)		Battery Leads (ft)		
UIIIL	106486	1212HF	115 VAC	60	3		12		345	6'		5	6'		
Backup	Item No.	Model No.	Volts	Hz	Switch On Level		Switch Off Level		Vatts	Cord (ft)	Weight (lbs)		Battery Leads (ft)		
Pump Switch	105601	RS-12	12 VDC	-	13.5	"	9"		-	9'	0.5		-		
	Item No.	. Model No.	Volts	Hz	Amps		Watts		GPM (@ Height ir	ı Feet		Shutt-Off (ft)	PSI	Cord
Backup Pump	item No.	Model No.	VOILS	ПИ	FLA	Start	\ \text{VVdLLS}	0'	5	' 1	0'	15'	Shutt-on (it)	P31	Colu
Fullip	100001	77.60	12 VDC		10	72	100	Г7	70	1 -	0.4	17	271	10	C

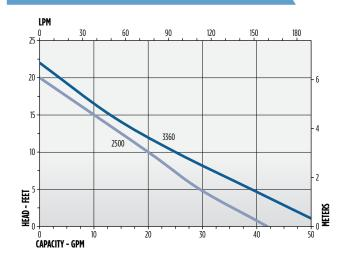


CONTROLLER/CHARGER/ALARM

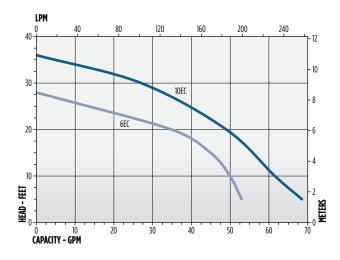
CHARGER/CONTROLLER ELECTRICAL RATINGS

- Input: 120 VAC, 3 Amp
- Output (Maximum Charging Current):
 - Model 1210HF: 12 VDC, 10 Amps with SPBS-10HF and SPBS-10HF-6
 Model 1212HF: 12 VDC, 12 Amps with SPBS-12HF and SPBS-12HF-10
- Use only with 12 VDC deep cycle battery rated 85-140Ah, lead-acid or AGM
 - A controller/charger monitors the battery condition and charges the battery when required. It also alerts the homeowner when the system has operated or when possible flooding conditions exist.
 - Microprocessor controlled charging unit maintains a maximum battery charge. Built-in overcharge protection to prevent damage to the battery.
 - Battery continually monitored to maintain full charge
 - Test button to manually run backup pump to insure proper operation
 - Protects against reverse polarity, short circuits, and input overloads
 - Audible alarm during 12 VDC pump operation
 - Indicator lights (LED) for:
 - Power On
 - Charging
 - Pump Run
 - High Water
 - Battery Charge Level
 - Replace Fuse

PERFORMANCE CURVES



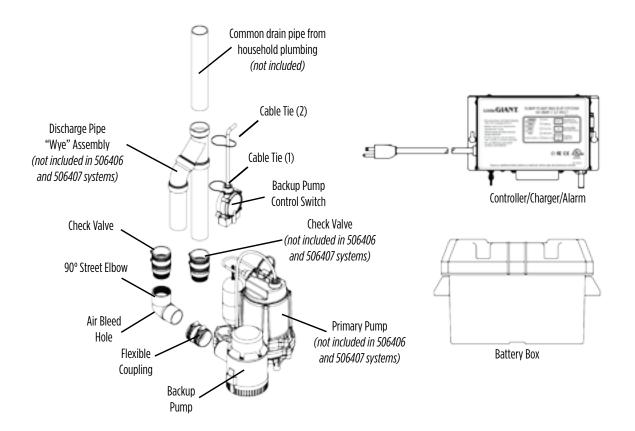




6EC - SPBS-10HF-6, 1/3 hp Primary Pump 10EC - SPBS-12HF-10, 1/2 hp Primary Pump

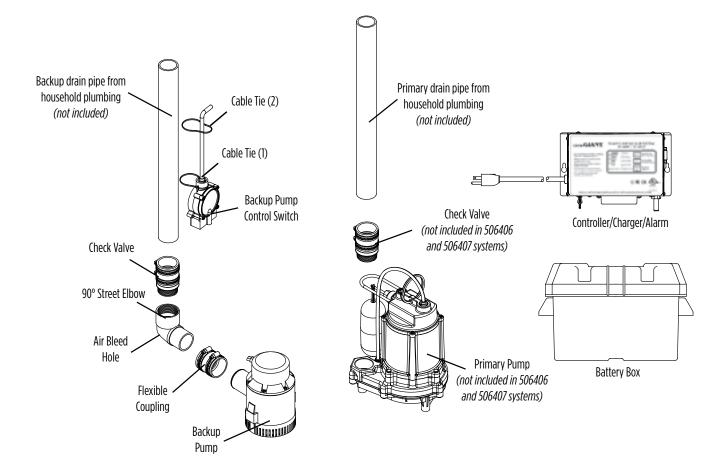
Little GIANT®

BACKUP SYSTEM ON A COMMON DISCHARGE



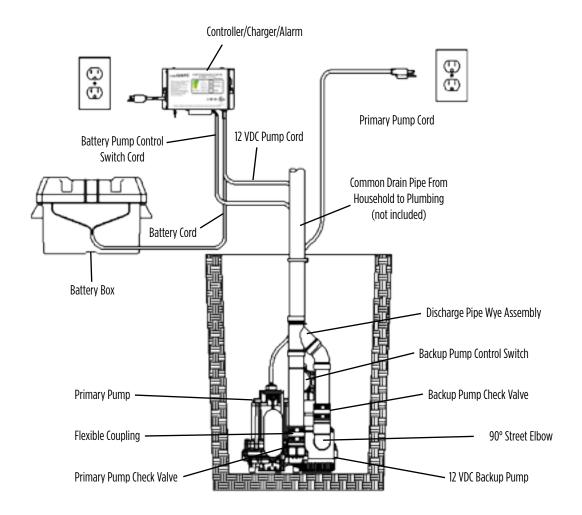


BACKUP SYSTEM ON A SEPARATE DISCHARGE



Little GIANT®

TYPICAL INSTALLATION



Little GIANT.

